# Comic Strips

January 2025 K-5 Lesson Brought to you by The Woodside PTA and Art Docent Volunteers




# **Comic Strips**

#### Traditionally 1-4 panels

"Where? Where?"

Visual Storytelling

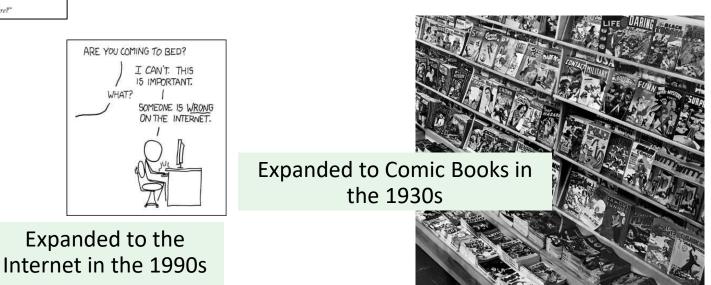




Published as entertainment in Newspapers starting in the 18th Century



Variations have existed since prehistory



## **Charles Schultz**

Born November 26, 1922 Died February 12, 2000

First published drawing in "Ripley's Believe It Or Not" at Age 15



Served in the Army during World War 2 (20<sup>th</sup> Armored Division)

Created "Peanuts" including Charlie Brown and Snoopy



Raised in Minnesota -Lived in California



Won the Reuben

Award (Cartoonist of the Year) Twice! (1955 and 1964)

Loved hockey and golf!

Owned his own ice arena in Santa Rosa, CA

Presented with Congressional Gold Medal in 2002



### Peanuts



## Videos

#### **Charlie Brown**



#### Bad Kitty – How to create a comic strip



#### <u>Snoopy</u>



## **Three Choices**

### One Panel Comic

### **Multiple Panel Comic**

### Snoopy

# Draw a Comic Strip

### Supplies:

- Paper
- Pencil
- Eraser
- Ink pen
- Color Pencils (Optional)
- Glue
- Black Paper

# Story

On the back of your paper, write your story

- What happens in your story?
- Who is in your story?
- What are they doing?
- What conflict do they have?
- How do they resolve that conflict?

## **One Panel**

**One Panel** 

Write a short description of your story

A hammerhead shark gets an eye exam – with two eye charts!



# Multiple Panel

#### Four Panel

Write 3-4 short sentences describing your story and dialogue (what your characters are saving)


- 1. A girl wishes a boy "Merry Christmas!"
- 2. The girl says she thinks we should be good at Christmas
- 3. The boy says we should be good all the time
- 4. The girl has a negative reaction to being good ALL the time!



## Panels

#### One Panel?

Draw one BIG box on your paper in pencil.



#### Four Panel?

Draw four (or less) panels on your paper in pencil.

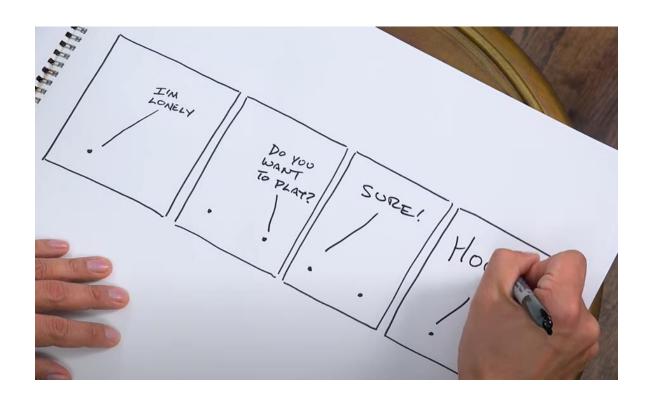
### Draw

#### Draw in **pencil**

Lightly erase the marks you don't want Ask your instructor for an ink pen Ink the final drawing Color (if time allows) Mount to the black paper

Draw how you want to!

Use Mr. Schultz and Mr. Bruel for inspiration



## Snoopy



